



XING — #1 Professional Social Network In German Speaking Europe

Q2 results

August 6, 2013

Executive Summary

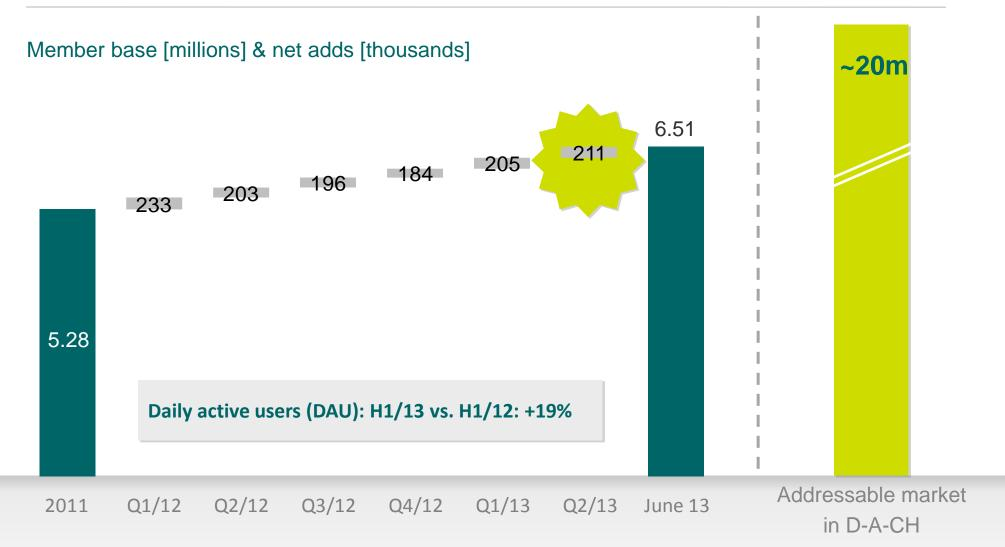




Continued member growth in core region

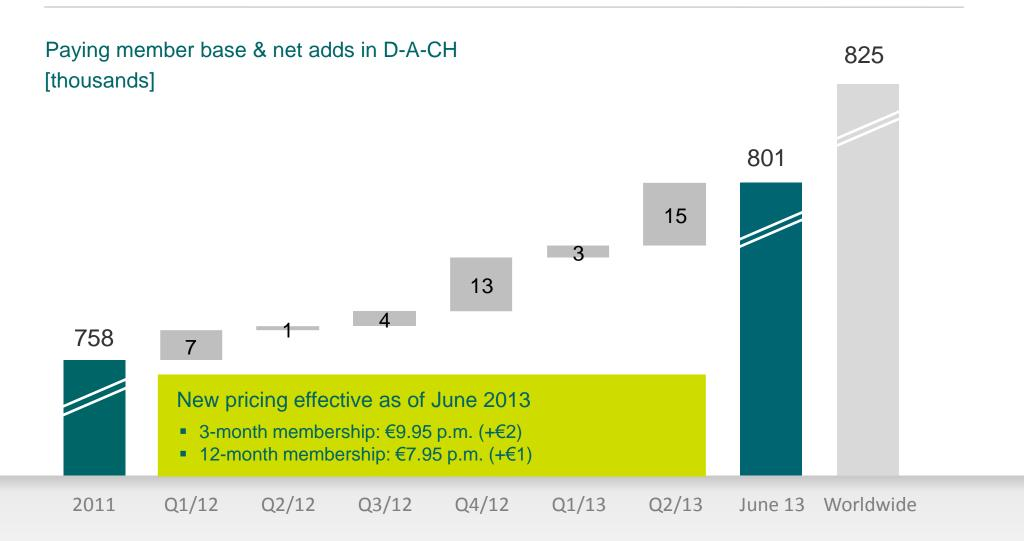






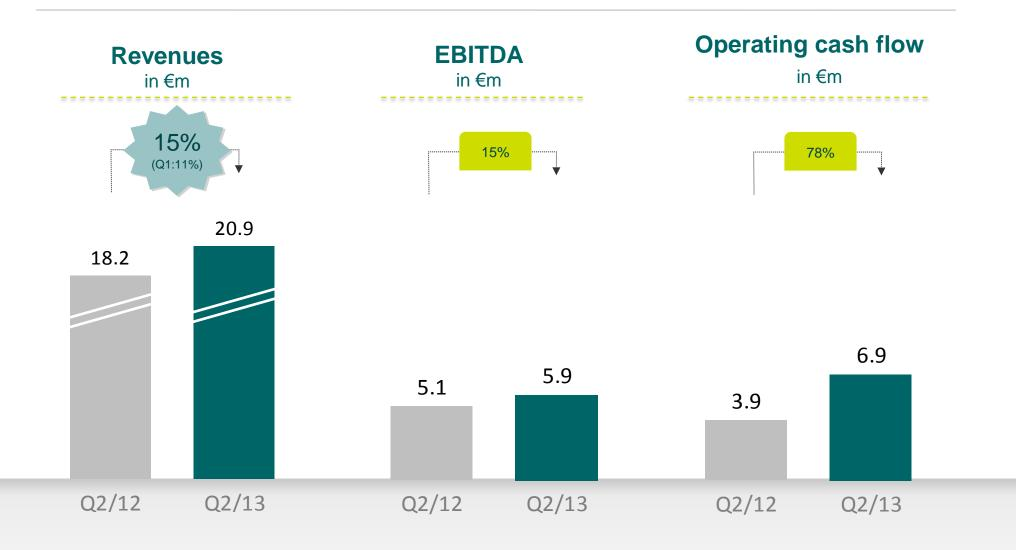
Paying subscriber base growing





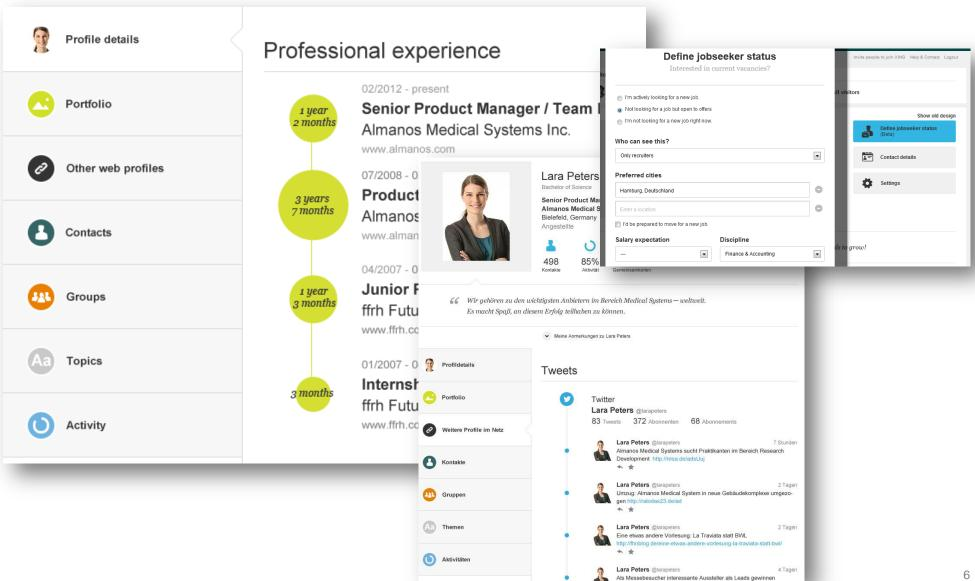
Accelerating top-line growth in Q2/13







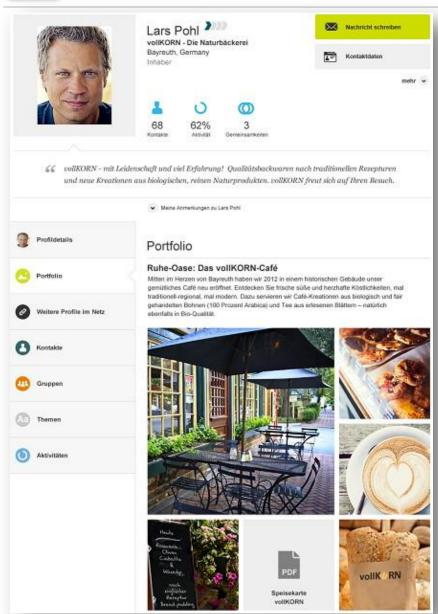


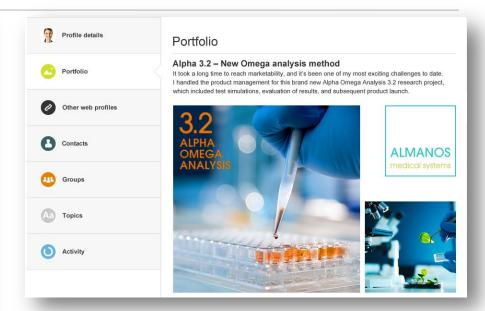




Launch of "New profile" - Career portfolio (2)





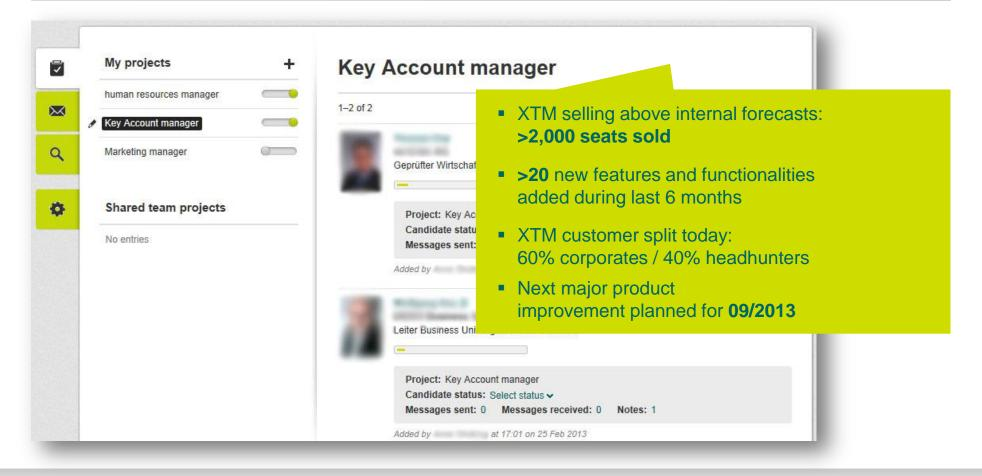


- CV-based profile becomes career portfolio
- Available for everyone ranging from baker to dentist
- Present projects, products & services that you offer by adding text, images and other documents
- Easy to use drag-and-drop features



XING Talent Manager continues to beat internal expectations

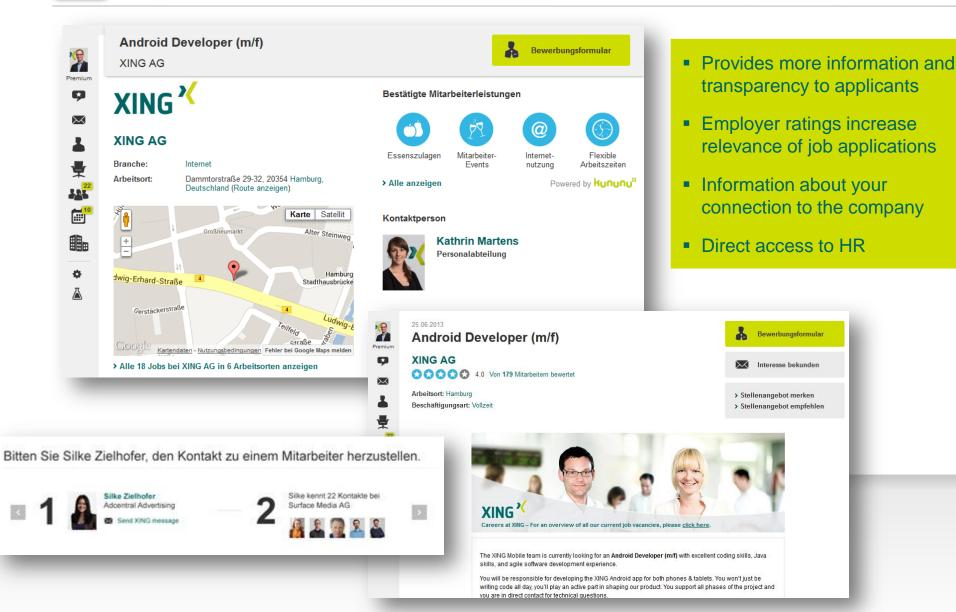






Launch of "Social Job Ads"

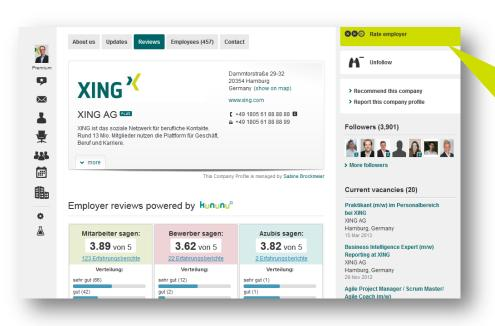




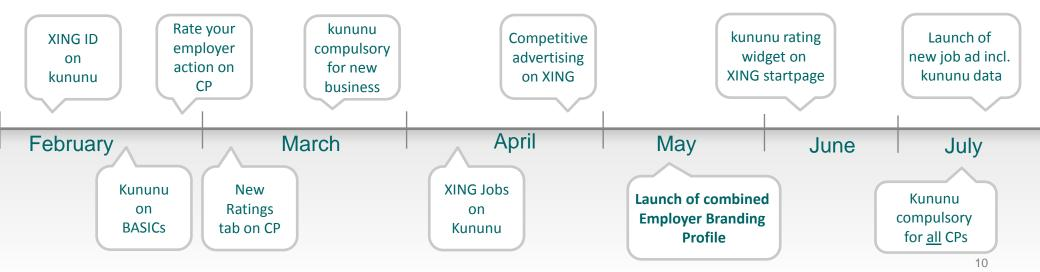


kununu was successfully integrated at the end of Q2 Team in Vienna selling "Employer Branding Profiles" since May 2013





- Successful launch on 14 May (in time for "Personal Nord" exhibition)
- New pricing introduced:
 - 5 tiers based on company size
 - Ranging from €395 €1,095 per month

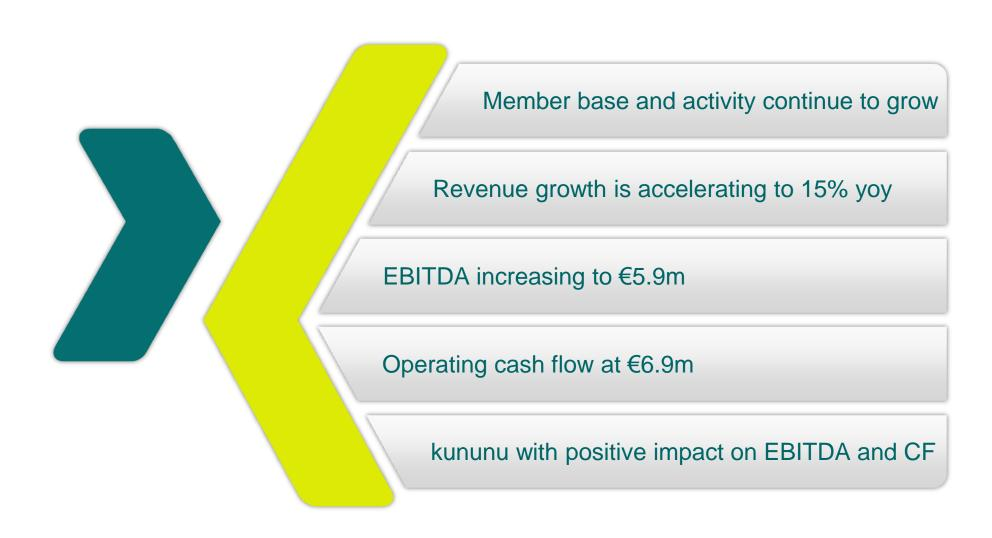




Q2/2013 figures

Executive summary – Financials





Q2/13: €20.9m revenues, €5.9m EBITDA



	Q2/13	Q1/13	Q2/13 vs. Q1/13	Q2/12	Q2/13 vs. Q2/12
	Abs.	Abs.	%	Abs.	%
Total revenue ¹	20.9	19.6	7	18.2	15
Costs	(15.0)	(14.3)	(5)	(13.1)	15
EBITDA	5.9	5.3	10	5.1	15
Margin	28%	27%	1%pts	28%	0%pts
Depreciation (incl. PPA)	(1.9)	(2.3)	16	(2.1)	7
Financial result	0.0	0.0	(23)	0.1	(77)
Taxes	(1.3)	(1.1)	(19)	(1.1)	(19)
Net result	2.7	2.0	35	2.1	30

⁽¹⁾ Including other operating income



Member base and member activity continue to grow

Q2/2013: e-recruiting and events with accelerating growth rates





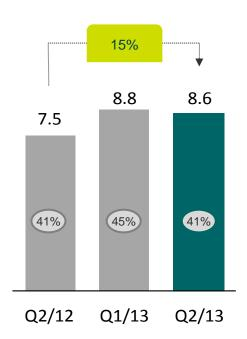
Personnel main investment area to further drive company growth



Personnel

in €m

in % of total revenue



- Investment in product/technology organization & sales/marketing
- > 6 new FTEs in Q2/13
- > 39 new FTEs since Q2/12

Marketing

in €m

in % of total revenue





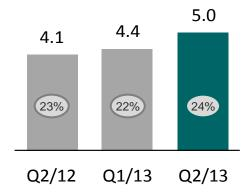
- > Online display & social media adv.
- > Search engine marketing (SEM)
- Offline marketing expenditure (conferences & events, print, sponsoring)
- Affiliate marketing

Other expenses

in €m

in % of total revenue





- External services, legal, audit & consulting
- Payment processing, server hosting
- > Rent & other costs



YoY cost development reflects first-time consolidation of kununu

Q2/2013: Operating cash flow: €6.9m



	Q2/13	Q1/13	Q2/13 vs. Q1/13	Q2/12	Q2/13 vs. Q2/12
	Abs.	Abs.	Abs.	Abs.	Abs.
EBITDA	5.8	5.3	0.6	5.1	0.8
Interest/tax/ESOP	(1.2)	(1.1)	(0.1)	(0.8)	(0.4)
Δ Net working capital	2.3	2.2	0.1	(0.4)	2.7
Operating cash flow excl. organizer cash	6.9	6.4	0.6	3.9	3.1
Investment – operating	(2.7)	(1.8)	(0.9)	(2.3)	(0.4)
Investment – acquisitions	(0.1)	(2.9)	2.8	0.0	(0.1)
Financing incl. transaction of own shares	1.7	0.0	1.7	1.7	0.0
Free cash flow excl. organizer cash & dividends	5.9	1.7	4.2	3.3	2.5
Regular dividends	(3.1)	0.0	(3.1)	(3.0)	(0.1)
Free cash flow excl. event organizer cash & incl. dividends	2.8	1.7	1.1	0.3	2.5
Effects organizer cash	0.0	1.0	(1.0)	(0.3)	0.4
Free cash flow incl. organizer cash & dividends	2.8	2.7	(0.1)	(0.0)	2.8



Thank you for your kind attention!

Negative invested capital from shareholders' perspective



in €m [Excl. event organizer cash and NWC]

	As of June 2013
	Abs.
Assets	105.0
Operating assets	26.2
Acquisitions / international	16.6
TAX A/R	1.6
Cash	60.7
Equity/Liabilities	105.0
Equity	55.1
Deferred income	30.6
Liabilities	15.9
Tax liabilities	3.4
Other	0.0

(€20.3m)
(€15.9m)
(€30.6m)
€26.2m



Investor information & contact

XING AG IR stats

Market cap: ~€320m / >€60m cash / no debt



CONSENSUS
(Analyst estimates as of August 5, 2013)

Consensus from 9 brokers	2013e	2014e	2015e
Total revenues	82.7	93.2	102.1
EBITDA	23.9	29.9	35.5
Margin	29%	32%	35%
Depreciation	-8.4	-8.6	-8.5
EBIT	15.5	21.3	27.0
Margin	19%	23%	26%
Net income	10.9	15.0	19.3
EPS in €	1.98	2.72	3.48
DPS in €	0.70	0.87	1.33

	Average	trading v	olume pe	r day (XE	TRA)	
	21				[in thou	usand]
	15				1	5
12	ш	10			12	
6		6		7 7	7	١.
н	Ш	Ш	4	Ш	ш	3
July 12	Sep-12	Nov-12	Jan-13	Mar-13	May-13	Jul-1

Analyst coverage

Berenberg Bank, Commerzbank,
Close Brothers, Deutsche Bank,
Hauck & Aufhäuser,
JP Morgan Cazenove,
MM Warburg, Montega

Shares

5,580,252

TecDax ranking end of July 2013	
Market Cap.	31
Turnover	34

Burda Digital GmbH	2,922,244	52.37%
DWS Investment	361,000	6.47%
Ennismore	293,622	5.26%
Schroders	282,421	5.06%
Ruane, Cunniff & Goldfarb	169,259	3.03%
Treasury Shares	37,832	0.68%
Other	1,513,872	27.13%

Numbers based on last filing - actual shareholdings can differ

XING share price development since IPO in Dec 06



as of August 5, 2013



Investor Relations

Contact details & social media channels





Patrick Moeller

Director Investor Relations

XING AG Dammtorstraße 29-32 20354 Hamburg Germany

Tel.: +49 (0)40 419 131-793 Fax.: +49 (0)40 419 131-44 (Please use this number to submit "WpHG notifications")

Email.: patrick.moeller@xing.com

IR website: http://corporate.xing.com/english/investor-relations/

